


Here, Students Succeed

Budget Overview 2019 - 2020

www.meridenk12.org

Leadership



Mark A. Hughes, President

Dr. Steven J. O'Donnell, Vice President

Robert E. Kosienski, Jr., Secretary

Pamela S. Bahre

Kim A. Carbone-Pandiani

Wanda I. Eddy

Marisol Estrada

Allan E. Pronovost



Mark D. Benigni, Ed.D.

Superintendent

Miguel A. Cardona, Ed.D.

Assistant Superintendent for Teaching and Learning

Michael S. Grove

Assistant Superintendent for Technology and Operations

Louis Bronk

Assistant Superintendent for Personnel and Talent Development

Patricia L. Sullivan-Kowalski

Senior Director of Student Supports and Special Education

Alvin F. Larson, Ph.D.

Research and Evaluation Specialist

Barbara A. Haeffner

Director of Curriculum and Instructional Technology

Student Enrollment

Year	Number of Students
2018-2019	8498
2017-2018	8444
2016 - 2017	8499
2015 - 2016	8551
2014 - 2015	8661
2013 - 2014	8743
2012 - 2013	8816
2011 - 2012	8700

Includes Meriden students attending Thomas Edison, Wintergreen, and other school sites.

Student Diversity

Minority Percentages

Year	%
2018	72.30
2017	70.50
2016	69.30
2015	68.30
2014	67.60
2013	66.70
2012	65.50
2011	65.10
2010	62.30
2009	61.10
2008	59.80

Year	%
2007	58.10
2006	56.80
2005	55.60
2004	54.30
2003	52.70
2002	50.62
2001	49.30
2000	46.21
1999	45.88
1998	43.40

Free and Reduced Priced Meals

Year	%
2018	76.8
2017	73.9
2016	71.1
2015	71.2
2014	69.4
2013	69.9
2012	69.7
2011	67.4
2010	66.8
2009	62.2
2008	59.0

Year	%
2007	54.1
2006	56.2
2005	47.9
2004	54.0
2003	49.3
2002	47.6
2001	43.9
2000	43.2
1999	42.9
1998	41.5

District Report Card

State Accountability Index Success

- District Increased 5% Overall
 - Improved on 11 of 12 State Indicators
 - All 12 Meriden Public Schools Showed Gains
- Largest ELA and Math Growth with High Needs Population in DRG H & I
- Three Schools of Distinction
 - Thomas Hooker

High Performance and High Growth (All Students) - ELA & Math High Growth (High Needs Students) - ELA & Math

John Barry

High Growth (All Students) - Math
High Growth (High Needs Students) - ELA & Math

Hanover

High Growth (High Needs Students) - ELA

No Turn Around or Focus Schools

State Accountability Index

DRGs H & I			
District Name	Outcome Rate %		
Norwalk School District	76.76		
Stamford School District	74.14		
Danbury School District	72.36		
Meriden School District	69.49		
West Haven School District	69.18		
East Hartford School District	68.86		
Derby School District	67.75		
Ansonia School District	67.59		
New Haven School District	65.03		
Windham School District	64.75		
New London School District	62.78		
Bridgeport School District	62.44		
Waterbury School District	61.37		
New Britain School District	58.89		
Norwich School District	54.72		

State Accountability Index

Districts Meriden Public Schools Outperformed			
District Name Outcome Rate %			
Meriden School District	69.4917		
Enfield School District	69.4911		
North Canaan School District	69.3241		
West Haven School District	69.1804		
East Hartford School Distrit	68.8640		
Torrington School District	68.7201		
Canterbury School District	68.3601		
Ashford School District	67.9728		
Sherman School District	67.9723		
Eastford School District	67.9050		
Sprague School District	67.8152		
Derby School District	67.7515		
Ansonia School District	67.5903		
Sterling School District	67.5822		
East Haven School District	67.1262		
Thompson School District	66.1019		
New Haven School District	65.0281		
Windham School District	64.7504		
New London School District	62.7758		
Bridgeport School District	62.4402		
Manchester School District	62.4042		
Waterbury School District	61.3668		
Hartford School District	59.6390		
New Britain School District	58.8904		
Norwich School District	54.7234		
Eastern Connecticut Regional	54.4510		
Cooperative Educational Services	53.3616		
Area Cooperative Educational	44.9580		

State Accountability Index

Elementary School Results

State Average	75.85%
Cheshire	78.88%
Berlin	77.80%
Meriden	76.83%
Wallingford	72.64%
Middletown	72.70%
Southington	71.27%

Measuring Success

Open Access to AP/ECE Courses

Twenty-seven course offerings to challenge all of our students.

	2010-2011	2018-2019
Courses Taken by Students	184	966
Free/Reduced	40	532
Hispanic	25	308
Black	10	116
ELL	1	31
SPED	0	17

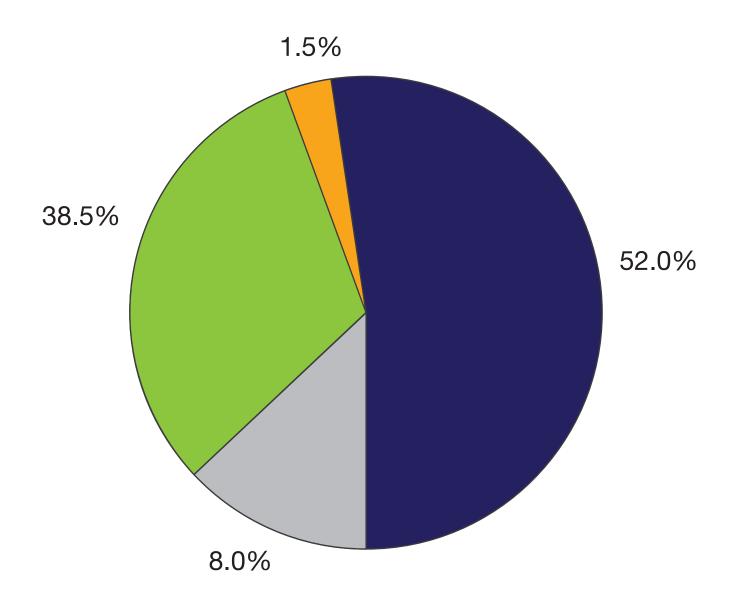
Measuring Success

4-Year Graduation Rates

	District	Maloney	Platt
2017-2018	78.6	90.3	81.6
2016-2017	75.7	86.2	82.6
2015-2016	69.6	74.7	72.9
2014-2015	74.0	75.5	76.7
2013-2014	76.1	73.5	80.5
2012-2013	70.1	73.9	69.3
2011-2012	69.5	70.7	69.6
2010-2011	69.8	71.7	69.7

Funding Sources

- State Grants \$60.7 Million
- Federal Grants \$9.4 Million
- Foundation Grants \$1.8 Million
- Local Funding \$45.2 Million



In-Kind Services

Staff	Crossing Guards School Nurses School Resource Officers	
Services	Unemployment Classified Pensions Financial System Health Insurance Workers' Compensation	
Partial Staff MIS Finance Safety and Risk Purchasing Health		

City Dollar Estimate:

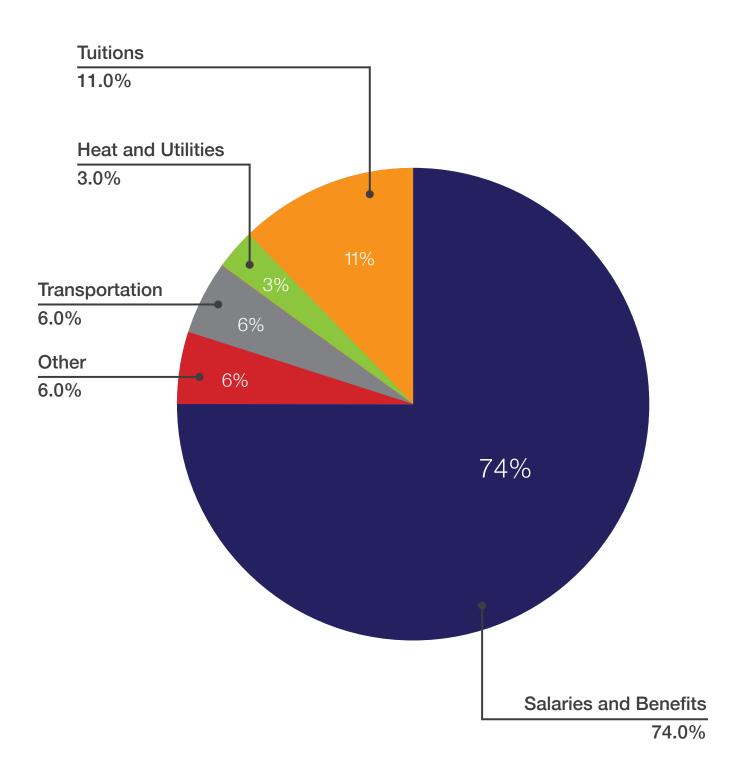
*2015-16: \$7,239,477

*2016-17: \$7,022,234

*2017-18: \$6,260,410

^{*} ED001 State Report

Where Our Money is Spent



2017–18 Net Current Expenditures Per Pupil (NCEP)

1	CORNWALL	35,154.98
2	SHARON	33,359.43
3	DISTRICT NO. 12	30,542.44
4	DISTRICT NO. 1	29,074.27
5	CANAAN	29,035.26
6	KENT	26,120.61
7	HAMPTON	25,026.69
8	DISTRICT NO. 6	24,684.75
9	WESTBROOK	24,110.51
10	SALISBURY	23,988.71
11	DISTRICT NO. 9	23,221.80
12	NORFOLK	22,984.24
13	REDDING	22,896.12
14	NORTH CANAAN	22,888.62
15	CHAPLIN	22,730.93
16	DISTRICT NO. 11	22,625.03
17	WESTON	22,373.83
18	SCOTLAND	22,243.94
19	EAST WINDSOR	22,218.37
20	UNION	21,884.87
21	BLOOMFIELD	21,688.31
22	GREENWICH	21,608.98
23	DISTRICT NO. 18	21,589.49
24	WESTPORT	21,308.50
25	DARIEN	21,122.37
26	ESSEX	20,747.23
27	NEW CANAAN	20,576.28
28	HARTLAND	20,470.92
29	LITCHFIELD	20,454.37
30	EASTFORD	20,390.55
31	WILTON	20,377.79
32	MANSFIELD	20,334.89
33	OLD SAYBROOK	20,287.05
34	DISTRICT NO. 14	20,232.36
35	EASTON	20,172.10
36	CHESTER	19,995.03
37	EAST GRANBY	19,958.58
38	WINCHESTER	19,853.49
39	LEBANON	19,798.16
40	MILFORD	19,715.00
41	ASHFORD	19,700.10
42	DISTRICT NO. 13	19,646.00
43	COLEBROOK	19,634.26
44	HARTFORD	19,616.47
45	WINDSOR LOCKS	19,511.35
46	SHERMAN	19,434.50
47	EAST HADDAM ANDOVER	19,307.52
48		19,272.96
49	MADISON	19,197.23
50	BOZRAH	19,152.71
51	HAMDEN DISTRICT NO. 10	18,985.60
52	DISTRICT NO. 19	18,958.67
53	STAMFORD	18,934.20
54 55	WINDHAM KILLINGLY	18,867.77
55	NILLINGLY	18,819.18

56	BRANFORD	18,817.98
57	DISTRICT NO. 7	18,786.16
58	VOLUNTOWN	18,734.96
59	DISTRICT NO. 4	18,732.40
60	WILLINGTON	18,657.55
61	RIDGEFIELD	18,580.76
62	WINDSOR	18,521.08
63	BETHANY	18,496.70
64	NEW HAVEN	18,380.95
65	DISTRICT NO. 5	18,265.77
66	ORANGE	18,001.16
67	WALLINGFORD	17,991.54
68	POMFRET	17,984.02
69	COLUMBIA	17,976.80
70	BOLTON	17,934.81
71	DEEP RIVER	17,911.06
72	BARKHAMSTED	17,892.72
73	CLINTON	17,889.01
74	THOMPSON	17,886.35
75	DISTRICT NO. 17	17,805.40
76	DISTRICT NO. 15	17,767.99
77	NORWALK	17,615.55
78	LISBON	17,557.16
79	WOODBRIDGE	17,545.93
80	FAIRFIELD	17,528.74
81	GUILFORD	17,437.48
82	NEWINGTON	17,433.95
83	PUTNAM	17,431.87
84	STONINGTON	17,429.32
85	CANTERBURY	17,422.28
86	MIDDLETOWN	17,336.90
87	MONROE	17,295.37
88	NEW HARTFORD	17,290.02
89	GLASTONBURY	17,286.38
90	AVON	17,183.97
91	WATERFORD	17,151.96
92	SIMSBURY	17,145.81
93	DERBY	17,100.49
94	STAFFORD NEWTOWN	17,086.31
95 96	TORRINGTON	17,084.20
97	CANTON	16,900.97 16,859.62
98	NEW FAIRFIELD	16,845.26
99	SOUTH WINDSOR	16,675.74
100	SUFFIELD	16,625.82
100	SALEM	16,622.48
101	EAST HAVEN	16,585.48
102	FARMINGTON	16,575.93
103	NORTH HAVEN	16,575.68
105	VERNON	16,571.59
106	NORWICH	16,566.22
100	HEBRON	16,553.77
107	NEW LONDON	16,533.77
109	EAST LYME	16,324.02
110	WEST HARTFORD	16,445.09
111	PRESTON	16,442.76
111	TILOTON	10,742.70

		l
	2521111	
112	BERLIN	16,421.79
113	MANCHESTER	16,356.32
114	PLAINVILLE	16,326.47
115	DISTRICT NO. 8	16,235.98
116	GROTON	16,207.50
117	EAST HAMPTON	16,206.68
118	TRUMBULL	16,113.27
119	BROOKLYN	16,107.71
120	COVENTRY	16,103.49
121	NORTH BRANFORD	16,066.64
122	FRANKLIN	16,045.40
123	CHESHIRE	16,032.14
124	WATERTOWN	15,879.24
125	SOMERS	15,854.94
126	STRATFORD	15,801.58
127	NORTH STONINGTON	15,711.20
128	DISTRICT NO. 16	15,681.21
129	GRISWOLD	15,679.44
130	WETHERSFIELD	15,632.72
131	OXFORD	15,612.06
132	WATERBURY	15,546.66
133	BETHEL	15,545.03
134	COLCHESTER	15,463.10
135	ANSONIA	15,459.13
136	GRANBY	15,455.04
137	PORTLAND	15,448.56
138	THOMASTON	15,436.89
139	MARLBOROUGH	15,344.50
140	STERLING	15,293.38
141	ROCKY HILL	15,223.37
142	MONTVILLE	15,192.40
143	BROOKFIELD	15,182.10
144	DISTRICT NO. 10	15,094.25
145	NAUGATUCK	15,093.91
146	BRISTOL	15,047.11
147	TOLLAND	15,023.45
148	SPRAGUE	15,018.27
149	CROMWELL	14,930.74
150	NEW MILFORD	14,919.44
151	SEYMOUR	14,893.80
152	SHELTON	14,864.43
153	LEDYARD	14,633.74
154	PLYMOUTH	14,464.77
155	ENFIELD	14,420.94
156	SOUTHINGTON	14,420.94
		*
157	PLAINFIELD WEST HAVEN	14,403.20 14,275.00
158	BRIDGEPORT	14,275.00
159	WOLCOTT	
160		14,104.86
161	MERIDEN	13,825.96
162	EAST HARTFORD	13,736.98
163	ELLINGTON	13,731.79
164	WOODSTOCK	13,671.35
165	NEW BRITAIN	13,061.23
166	DANBURY	12,827.88

2019–2020 Budget Request

BOE Approved Request	\$3,907,726
Health Prepayment	\$1,000,000
City Manager Proposed City Funding for BOE	\$750,000
State Alliance Funding Anticipated	\$1,554,807
Expected need	\$602,919

Other Considerations

- Pending Health Insurance Rate
- Special Education Tuitions



Here, Students Succeed

Summary by Object Comparison

www.meridenk12.org

Summary by Object Comparison 2019-2020

OBJECT CODE AND DESCRIPTION	Amount Appropriated 2017-2018	Amount Appropriated 2018-2019	Amount Requested 2019-2020	Difference	% Difference
100 SALARIES					
101 Certified	49,317,252	48,596,092	49,733,481	1,137,389	2.34%
151 Classified	12,754,114	12,506,437	12,663,351	156,914	1.25%
200 EMPLOYEE BENEFITS					
201 Health Insurance	10,218,324	11,344,936	13,545,919	2,200,983	19.40%
207 Life/Disability/E.A.P.	55,951	51,486	48,365	(3,121)	-6.06%
213 Social Security	880,712	818,391	862,292	43,901	5.36%
220 Longevity	83,556	81,012	73,668	(7,344)	-9.07%
225 Severance	70,000	70,000	110,224	40,224	57.46%
230 Retirement	185,286	190,877	211,087	20,210	10.59%
300 PURCHASED PROF. TECH. SERV.					
321 Instruction	44,517	44,517	44,517	0	0.00%
322 Inst. Prog. Improvement	188,818	188,818	188,818	0	0.00%
330 Other Prof. Tech. Serv.	1,001,489	1,001,489	1,001,489	0	0.00%
400 PURCHASED PROPERTY SERVICES	1 444 303				10.000
410 Public Utilities	1,654,381	1,799,307	2,026,072	226,765	12.60%
430 Repair/Maint. Services	1,553,724	1,553,724	1,553,724	0	0.00%
500 OTHER PURCHASED SERVICES					
510 Pupil Transportation	5,982,317	6,014,678	6,131,069	116,391	1.94%
529 Other Ins./Judg. 540 Communications	115,328	115,328	115,328	0	0.00%
	681,616	681,616	681,616	0	0.00%
560 Tuitions 580 Travel, Other	11,268,621 327,515	11,472,128	11,500,561 349,018	28,433	0.25% 6.57%
590 Purchased Services	93,268	327,515 16,402	16,402	21,503 0	0.00%
600 SUPPLIES AND MATERIALS					
611 Instructional Supplies	670,458	670,458	670,458	0	0.00%
613 Maintenance Supplies	876.013	876.013	876.013	o o	0.00%
620 Heat Energy	776,193	731,344	656,822	(74,522)	-10.19%
627 Transportation Supplies	17,855	17,855	17,855	0	0.00%
641 Textbooks	162,433	162,433	162,433	0	0.00%
642 Library Books	29,086	29,086	29,086	0	0.00%
690 Other Sup./Mat.	674,512	674,512	674,512	0	0.00%
700 CAPITAL OUTLAY					
730 Equipment Replacement	0	0	0	0	0.00%
731 New Equipment	0	0	0	0	0.00%
732 Vehicle Replacement	0	0	0	0	0.00%
737 100% Reimbursement	1	1	1	1	0.00%
738 Contingency	0	0	0	0	0.00%
800 OTHER OBJECTS					
810 Dues and Fees	75,000	75,000	75,000	0	0.00%
TOTAL	99,758,340	100,111,455	104,019,181	3,907,726	3.90%
ECS Conditional Funding	6,474,684	7,126,139	7,126,139	0	0.00%
GRAND TOTAL	106,233,024 19-20 Semanty version	107,237,594	111,145,320	3,907,726	3.64%

Object Budget Summary 2019-2020

Object Code and Description	Amount Requested
100 Salaries	<u>2019-2020</u>
101 Certified	\$49,733,481
151 Classified	12,663,351
200 Employee Henefits	
201 Health Insurance	13,545,919
207 Life/Disability/E.A. P.	48,365
213 Social Security	862,292
220 Langevity	73,668
225 Severance	110, 22 4
230 Retirement	211,087
300 Purchased Professional/Technical Services	
321 Instruction	44,517
322 Instructional Programs Improvement	188,818
330 Other Professional Technical Services	1,001,489
400 Purchased Property Services	
410 Public Utilities	2,026,072
430 Repairs and Maintenance Services	1,553,724
500 Other Purchased Services	
510 Papil Transportation	6,131,0 69
529 Other Insurance and Judgements	115,328
540 Communications	681,616

1

Object Budget Summary (Continued)

500 Other Purchased Services (Continued)	Amount Appropriated 2018-2019
560 Tuitions	11,500,561
580 Travel, Other	349,018
590 Other Purchased Services	16,402
600 Supplies and Materials	
611 Instructional Supplies	670,458
613 Maintenance Supplies	B76,013
620 Heat Energy	656, 822
627 Transportation Supplies	17, 8 55
641 Textbooks	162,433
642 Liluzey Books	29 ,08 6
690 Other Supplies and Materials	674,512
700 Capital Outlay	
730 Equipment Replacement	0
731 New Equipment	0
732 Vehicle Replacement	0
737 100% Reinburgement	1
738 Contingency	0
BOO Other Objects	
\$10 Does and Fees	75,000

GRAND TOTAL \$104,019,181

100	REATH	Amount.
		Ingresied
	Amount paid to personant and temporary employees	2019-2020

161 GERTSTEN STATE DEALERS.

\$48,788,48L

John Baccy -		24.5	wacheza			1,450,964
2.4	52,648 -	106,204	14	70,107 =	70,107	-2
14	65,478 -	66,473	14	78,004 =	70,004	
2.5 4	64,842 -	142,868	14	67,462 =	47,462	
74	50,348 -	400,541	1.54	88,704 =	138,066	
34	60,792 -	182,876	1.54	80,346 =	134,019	
14	65,281 -	66,281	2 4	P4,132 =	180,264	
			24.5		1,450,984	
Denjemia Frank	din -	16.4 7	washeza			1,500,294
14	65 ,475 —	66,473	1 4	87,462 =	47,462	2,000,000
14	69,792 -	60,782	8.4	88,704 =	260,312	
24	65,251 =	130,462	14	89,346 =	49,346	
14	69,461 =	69,881	14	80,548 =	PO,848	
24	74,677 -	149,354	0.64	92,490 =	55,794	
14	78,004 -	78,804	14	04,774 =	84,724	
14	78,582 -	79,552		******		
	,	10,002	16.6		1,300,294	
Pathon Bale - 1 d 2 d	65 ,589 - 64 ,842 -	28.2 T 66,559 113,664	4.5 4 5.7 4	87,462 = 88,764 =	343,579 505,413	2,429,740
14	60,792 =	60,782	64	80,346 =	530,076	
11	65,251 =	66,231	24	M,132 =	180,264	
14	69,461	69,881	24	M , 774 =	149,548	
24	61,144	162,282			147,040	
	•	-				
14	es,490 —	69,090				
			29.2		2,429,749	
Banovic -		25.5 1	wacheza			1,921,016
14	40,498 —	49,883	2 4	85,120 =	170,240	
14	50,348 —	60,363	84	87,462 =	262,306	
24	69,792 -	121,504	2.54	88,704 =	221,760	
14	70.107 -	70,107	2 4	89,346 =	176,492	
	,			** ***		
24	74 , 677 -	149,354	2 4	92,490 =	145,760	
	78,004 -	59,402	2 4	64,132 =	180,264	
24					-	

23.5

1,821,016

101 converse state material (Gooklaned)

24

69,461 -

139,762

Thomas Boolean	-	20.2 =	waches			1,404,718
14	49,498 -	49,883				
34	65,261 -	196,683	5.# 4	00,704 =	337,076	
0.5 4	02 , 300 —	41,104	1.54	80,346 =	134,019	
14	85,120 =	66,120	1.44	02,000 =	130,046	
	87,402 -	624,772	14	64,132 -	64,182	
			14	04,774 =	84,774	
			20.2		1,604,718	
	.					
Cardwig Pulse	_		endors.			2,341,414
14	64,124 -	64,124	1 4	85,120 =	45,120	
14	65,475 —	66,473	7 4	67,462 -	612,254	
24	68,589 —	111,110	5 4	88,704 =	448,520	
14	56,842 -	66,042	1 4	02,400 =	82,690	
24	50,345 —	116,724	2	04,132	140,264	
34	65,251 -	196,683	2	94,774	149.548	

30.0 2,341,414

Israel Pubnes -		26.0 Trackers			1,979,746	
14	54,124 -	64,124	4.4	67,462 =	349,048	
14	56,842 -	66,042	4.4	88,704 =	354,616	
14	ee ,590 —	60,500	14	60,346 =	49,346	
24	69,792 -	121,504	14	92,490 =	#2, 09 0	
3 4	65,492 —	196,000	14	P4 , 132 =	64,152	
4.5 4	65,251 -	293,540	1.54	04,774 —	142,161	
14	74,677 —	74,677				
			26.0		1,879,746	

23

101 converse sever savarus (continued)

Roger Sherman	oper Alexano -		24.7 Teachers			1,000,401
34	52 , 648 —	187,044	14	65,231 =	45,251	
14	54,124 =	64,124	1 4	65,120 =	45,120	
14	65,475 —	66,473	4.24	87,462 =	347,340	
14	65,589 —	66,558	44	88,704 =	354,616	
34	54,942 -	170,826	14	80,346 =	49,346	
14	56,348 -	60,363	1.54	02,000 =	139,336	
14	60,792 =	60,782	1 6	M,132 =	64,132	

24.7

1,000,401

3,200,300

Minople Middle	tiddle - 44.40 Teachers		44.40 Trackers		- 44.40 Tractions			3,204,300
24	48,498 —	99,786	24	80,346 =	176,492			
44	52,640 —	210,502	14	00,548 =	80,548			
24	64,124 =	100,248	14	02,357 =	92,367			
34	65,589 —	166,677	0.4 4	92,490 =	37,186			
54	56,348 —	291,015	24	02,075 =	145,960			
14	eg , 590 —	60,500	84	P4,132 =	242,396			
24	60,792 -	121,504	4.4	04,774 —	379,096			
14	65,045 -	66,063	14	P4 , 880 =	84,690			
24	65,251 -	130,462	14	00,045 =	89,048			
14	74,677 —	74,677						
14	79,552 -	79,552						
14	02 , 300 —	62,566						
44	88,704 -	364,816						

44.40

100 SWARIES (Oxykizmed) Amounts Tragunated 2019-2020

101 converse sever savarus (continued)

Washington Mid	Mie -	44.60	excher:			3,049,978
0.54	42,674 —	42,676	14	01,146 =	41,146	
14	48,984 -	49,064	1 4	85,120 =	45,120	
14	52 , 648 —	62,640	* 4	87,462 =	489,496	
24	52 , 400 —	106,616	8 4	88,704 =	260,112	
14	64,124 =	64,124	8 4	89,346 =	200,000	
14	65,478 —	66,473	1 4	01,733 =	P1,755	
24	68,589 —	111,110	5.64	82,880 =	520,184	
14	56,874 -	66,874	3 4	P4 , 132 =	202,396	
34	56,842 -	170,026	2 4	04,774 —	149,548	
14	eg , 590 —	60,500	3,54	67,161 =	340,064	
24	69,792 -	121,504	14	100,127 =	100,127	
14	65,251 -	65,231				
			40.60		3,469,970	
Haloney Eigh -	-	77.4 5	·			6,421,060
14	48.054 -	49,064	8 4	85,120 =	255,360	,,,,,,,,,,,,,,,,,,,,,,,,,,,,,,,,,,,,,,,
34	52,400 -	160,424	14 4	87,462	1,224,468	
24	65 ,475 -	110,046	18 4	88,704 =	1,155,162	
14	64,474 -	66,874	64	89,346 =	530,076	
34	54,842 -	170,826	54	92,890 =	464,480	
14	50,345 -	60,363	24	P4,132 =	100,264	
44	60,792 -	243,160	14	04,774 =	84,774	
24	65,281 -	130,462	0.84	04,728 =	78,769	
14	69,461 -	69,881	14	07,255 =	87,266	
14	70,107 -	70,107	84	100,127 =	300,38%	
0.64	72,107 -	45,264	24	101,348 =	202,750	
14	74,677 —	74,677	4.4	102,011 =	400,044	
14	78,004 -	78,804	14	105,455 =	105,466	
			27.4		6,421,080	

25

converse areas saturate (Continued).

141

Flatt Eigh -		\$6.4 2	racheza			5,475,622
14	47,480 -	47,450	14	01,146 =	41,146	
9.24	48,954 -	9,811	1 4	02,300 =	42,300	
14	61,799 -	61,700	34	85,120 =	255,360	
14	52,648 -	62,640	0.44	87,462 =	422,149	
14	54,124 -	64,124	* 4	88,704 =	709,452	
14	68,478 -	66,473	14	80,346 =	49,346	
14	68,589 -	66,558	64	82,480 =	557,540	
14	64,474 -	66,874	4.4	04,132 =	374,520	
14	54,842 -	66,042	24	64,774 =	149,548	
24	50,348 -	116,726	14	97,487 =	87,697	
44	65,251 -	260,924	24	100,127 =	200,264	
14	65 , 645 -	66,663	4.4	101,348 =	405,476	
14	60,875 -	68,975	14	100,720 =	109,720	
34	69,461 -	209,643	14	114,672 =	114.472	
14	70,107 -	70,107		-		
24	74,677 -	149,354				

66.6

5,475,522

161 correction array materials (Continued)

Elementary -

14 04,774 -

Specialized		24.70			7,887,720
Art			7.0	494,455	
Maste	_4		8.0	525,756	
Slam, Maye. Mending	-		7.0 0.0	482,384 0	
	Disabilities		72.7	1,452,964	
2-0-17-2 -T-01			78-17	4444	
			94.7	7,387,720	
Substitutes					1,157,021
Bounbound					450,996
Summer school					90,000
Library/Hedia	-		g-rp		432,365
Bigh -		2.0			
14	94,182 -	94,182	2.0	146,906	
14	04,774 -	94,774		•	
Hidile -		2.0			
14		66,042	2.0	140,476	
14	01,755 —	91,733			

1.4

1.0

84,774

161 GEOTETED STATE DAMENTS (Großbered)

Admilt Educa	AL.	n Pončč/Bour	ly Embed				245,490
School Page	dool	ogist		12.0			904,726
Speeck Feld	501 0	gist		12.0			1,014,665
Social Worl	ceres.	ı		8.0			704,527
Ozidanos Di	L.	bors I.S.		2.0			215,006
Success Acc	4	•		8.4			311,632
Octobraco Co	-	elors -		16.0			1,291,460
Righ			₽,4				
2 (•	58,790 -	119,500	14	95,346 =	85,346	
10	4	65,108 =	65,100	2 4	02,210 =	144,420	
10	4	79,218 —	79,218	14	00,641 -	89,46L	
10	4	79,308 —	79,503				
				0.0		722,416	
Hidile			5.0				
2 (4	56 , 46 9 —	117,778	14	80,782 =	80.792	
10	4	60,393 —	60,383	1 4	06,305 =	44,506	
				5.0		378,268	
Elemente	es.		5.0				
1	4	97,402 -	97,462	1.04	90,104 =	40.104	

2.0

185,566

27

101 converse state material (Gooklaned)

Verbuce Front	_					404,182
tenomes scope	_	8.4				405,102
14	40,495 -	49,883	14	85,120 =	45,120	
14	65 , 559 -	66,558	14	67,462 =	47,462	
14	63,250 =	69,250	14		#2,090	
14	69 ,461 -	69,881	14	-	100,127	
			8 .0		604,182	
Degree Change	s/Phap Advance	-				60,220
Frincipale				12.0		1,729,754
				14.0		
Assistant Fri	HOTE-TIP			14.0		1,687,666
Administrator	/Propostations/	Specialist:		4.53		504,400
Carrioulus:						
Special Mis						
Proposition 2 (2)	aluntion) organisatory D					
attragget/o	ombeter tooch in	amount cer				
Control Office		_		5.0		*** ***
OMOTHI CELLO	4 WHITETOCESO	W. P		5.0		667,196
Extraourrical	ar:					
Hon-athleti	•					287,086
-44.5 4.1						
Minheric						422,015
Taxacrec-June	A					(400,752)
Turnovec-usin	•					(425,000)
Extended Day	T					147,400
_	Who Sacry	167,400				
	-	-				
ECF Alliance						(4,249,874)
Elementary St.						20,000
Sabarday Acad	_					10,000
Gredit Recove	_					12,000
Extended Day	_					(41,195)

190	SMANUTES (CONTINUED)			Jacust Requested
				201P-2020
181	(A) (A (1) (A) (A) (A) (A) (A) (A) (A) (A) (A) (A			\$12,469,361
	Director of Business Services		104,594	
	Director of Facilities		100,523	
	Administrative Aset./Sound Secret	nay .	₩,344	
	Administrative April, to April, 3q	pt./Instruction	62,420	
	Account Clark -1		49,300	
	Administrative Aset, to Aset, Squ	t./Administration	43,454	
	Sections Office			
	Hanger and Payroll Clocks		102,658	
	Account Cleaks - 5		229,340	
	System Level Schotibutes		40,061	
	Clectoni Workers			
	Miloney	Secretary II	49,300	
		Paldanos Peccebacy	49,300	
		Cleate/Acob. Cleak -6	100,070	
	Plant	Secretary II	49,300	
		Pridmon Procedury	43,55L	
		Glacius/Root, Glack -8	200,070	
	Manua	Secretary II	49,380	
		Paldance Secrebary	49,300	
		Checks - 3	34,500	
	Westington	Secretary II	49,300	
		Pridmon Procedury	49,300	
		Cleate - 3	90,839	
	Signatury Schools	Secretaries - T	300,967	
		Clacks - 8.8	273,400	
	Papil Personal	Secretary II	49,300	
		Root. Clerk	49,300	
	Processor Chylinattics	D.F. Hetey Operator	61,216	
	Central Segistration	Acob. Cleach	49,380	
		Clerk II .5	18,816	
	Percens Academy	Secretary	30,290	
	Instructional Technology	Technicisms - 6.12	142,139	
		Account Clerk	43,55L	

151. (CAMPATED STAFF SEASONS (Continued)

Clerical Workers (Continued)

Continuing Minortics	Eliminated	
Bilingual	Secretary - 0.64	31,694
Personnel.	Administrative Apet.	69,001
	Account Clerks - 2	30,700
	Amployee Semedit Apec -1	63,318
Adult Education	Glacies -1.5	55,909
	COSC Sect'y	40,020
Transportation	Account Clerk	49,300
	Paner Wet	E,040
Miletoneo	Secretary II	49,300
Venture Program	Secretary II .47	22,609
Clerical overtime		102,000
School Based Clerical School	Under	40,96L
Coordinator of School Volume	beer Program	28,087
Surgeofesticals:		
Bilinguml - 10		143,000
Rindseguzben - 24.5		393,633
Special Bd147		2,659,764
Purposterionals - Overtine	•	25,490
Prosperiments - Summ		76,500
Prograficational Schoolitete	•	92,7TG
Bilingual August -E		46,963
Transportation Hanager	5	40,443
Wen Driver - 1		64,426

15) (Alderton State States Continued

L	(Electrical States and States (Continued)	
	Controllina	
	Ories Recorg	
	Read Cartodian	60,629
	3 Costodiume	142,190
	Fruntum time (104)	10,644
	Include Franklin	
	Read Contaction	63,629
	2.5 Custodiane	110,451
	Frusten time (104)	0.007
	var (****)	· ·
	Britan, Bala	
	Read Castodian	67,963
	2.5 Custodiane	130,491
	Fruntum time (194)	8,887
	The same of the sa	
	Read Carbodian	60,629
	3 Costofiums	142,190
	Francism trime (199)	39,604
	B B.d	
	Thomas Broker: Rend Carbodian	E
	1.5 Custodians	60,629
	Frusten time (104)	71,000 5,333
	The same (1947)	3,000
	Contrain Polanici	
	Read Cartedian	60,629
	2.5 Custodiane	110,451
	Fruntum trime (100)	8,887
	Terred, Prison	
	Read Carbodian	50,629
	2 Controlling	M,783
	Fruntum trime (109)	7,199
	loger Aberen.	
	Read Cartodian	67,629
	2 Controlline	M,783
	Fruntum time (104)	7,199
	Month Middle	
	Read Contaction	67,943
	5 Costodiums	296,962
	Frusten time (104)	14,219

	Balkington Middle	
	Read Castodian	67,963
	4.6 Custodiane	213,204
	Francism time (109)	11,442

	Jacoust.
100 SELECTE (Continued)	Requested.
	201.9-2020
101 CAMPAGE STATE STATE	TO (Conhirmed)

190	SECRETAR (Continue)		Progner ted
			201P-2020
151	CAMPANIA STATE AND CONTRACTOR		
	Controdium (Contraced)		
	Milany Righ		
	Read Carbodian	44,483	
	9 Controlline	450,146	
	Francism trime (109)	24,843	
	Load Differential	E,182	
	Maid: Mgh		
	Read Carbodian	等 点除	
	9 Controlling	450,100	
	Fruntum time (100)	24,843	
	Load Differential	E,182	
	COMP		
	.5 Ourtedian	22,679	
	Francism tilme (199)	1,770	
	Administration Collins		
	Read Carbodian	65,629	
	1 Controller	47,380	
	Fruitm time	4,740	
	Broken-wide		
	Delivery Service Driver	50,007	
	Bacquary overtime	97,009	
	Printitutes	192,690	
	Middennon		
	Electricisms (2)	102,219	
	Plumbers (2)	102,219	
	Ourpeaber (1)	45,109	
	Mediumic (1)	45,109	
	Lodemith (1)	46,109	
	Councilinaper (1)	45,109	
	Trucheum Belgete (I)	117,749	
	Ministerance Belgace (4)	203,589	
	Milistramor/Scountifreper (1)	47,577	
	Milistenance Eldy 6 Sevends Porvain. (1)	46,109	
	Ministerance Overtime - Encrymog/Snow Renoval.	149,946	

100 SHAMETHE (CONTANTO)		Jacobs Requested 2019-2020
Other Classifed Employees		
Righ School Monitors - 4	73,627	
Family School Massions - 3.0	169,422	
Righ School Graduation Grade	•	
OT/FI Thecapists - E	146,790	
Of thoughts5	24,720	
PT/07 Thomplet Aselekante - 7	251,949	
Substrict Teck Smalget Coordinator - 1	32,990	
Sourd Catified Seburior Analy -1	76,820	
Ab-Risk Coordinator - Espainics	54,407	
Seherior Techs - 20	642,865	
Climbe Specialists - 7	190,432	
Climate Support Staff -E	43,493	
Oth Coack - 3	48,776	
Speeck language Buthology Assistants -5	44,872	
Terrorer-unknown/substitute, overtime restrictions	(150,000)	
Calebraia Postei Costodians	(76,000)	
NO Alliance Count	(930,465)	
Garage Settle Coordinators - 2	P4,488	

21 MODE FOR AM 13 THE DOLL OF 15

#1	Memorial Distances Assessed point by the Local Discretion Agency on	h-d-10 of	Jacoust Regensted
	these mounts are not included in the gross or		2819-2028
	above. Such payments are fringe benefit payer	2419-2024	
	directly to employees, nevertheless are part of	: -	
	and besefits. Examples are: (a) Group Scalts		
	Longerity, (c) Severace, etc.		
#1	Profession and		014,051,500
_			751771571
H1		34,601,961	
	BOS Alliance Scout	(907,209)	
	Staff Reduction	(60,775)	
		13,545,919	
14 7	TATE OF THE PARTY	53,440	
	BOS Allianos Scurt	(8,292)	
	Ptw21 Reduction	(249)	
		49,345	
113	COURSE AND DESCRIPTION	900,900	
	BOS Allianos Scurt	(54,343)	
	Ptw21 Andechion	(6,413)	
		142,212	
#1	To see a	76,448	
	MSC Alliance Graph	(E,778)	
		T3, 000	

211,007

34

254 200000

_	CHORAGO PROPERTURAL/PERSONAL SERVICES		
	Services which by their auture can be performed by persons or		Janous 4
	Tirms with specialized skills and knowledge. While a product		Begsesbed.
	may or may not result from the transmitten, the primary		2019-2020
	censon for the purchase is the service provided.		
21 2	Charles and Company		\$44,81
1	Responsible services performed by qualified persons		
4	directly engaged in providing learning experiences		
- 4	for pupils. Included are from the services of		
-	benchers, teaching essistance and performance contract		
4	mokiwitios.		
	Sarly College Experience	42,475	
	Toolb is Government	19,500	
	Second Chance/CFR Student Training	12,000	
	NCF Alliance Scant	(29,450)	
		44,617	
	and provide the second of the		\$18¢,41
	Services performed by persons qualified to mesist benchers		, ,
4	and supervisors enhance the quality of the benching process.		
,	This outegony includes ourniculum consultants and in-service		
-	training specialists not on the payrell.	E36,500	
	NCS Alliance Scant	(46,742)	
		180,414	
30 g	to the second se		\$1,001,48
	Services which are professional and beckeical is sature which		4-4-1-1
	here not been classified above such as: Amilt, legal fees,		
	tiguionie, data processing, etc.		
•	Contract segriations	26,000	
	Second force	108,714	
	Data processing services	61,815	
	Partical equipations	11,000	
	Individual pupil evaluations and treatments,	22,744	
	OT/FT, Receipg, Transition services	200,110	
	Next mose	E,880	
	Trunclation services	16,000	
	Trainer	78,000	
	Murring sections	18,000	
	Electrorse pathores training	475	
	Criminal beckground checks	1,000	
	Video tupe / website services	32,780	
	Police service	4,660	
	These development	72,000	
	Advanced placement bests	25,000	
	Fower School Heisbournes/Training	95,878	
	OFR Treining DEAT/him. Sort	12,000 8,000	
	Strict Indepent. Training	48,480	
	Network Support	63,034 18,684	
	Noord Streeting	10,500	
	Truncfinder Program	4,680	
	School Dedo- Maistermos	9,290	
	Decision Riscution	43,450	
	Classiisk ECS Alliance Scarb	36,000 (18,780)	
		410.700	

35

440 PORCEMENT PROPERTY SERVICES Services purchased to operate, repair, maintain and rest **Legonal** property exced and/or used by the Local Education Agency. Requested. these services are performed by persons other than level 2919-2029 Education Agreey exployees ALL POSSESS OFFICE AND ADDRESS OF THE PARTY \$2,620,072 Repositiones usually provided by public utilities such 2,625,072

AND DESCRIPTION OF PERSONS ASSESSED.

us gas and electricity.

\$1,858,724

Repeatitures for repairs and unintersace services not provided directly by Local Education Agency personnel. This isolades contracts and agreements covering the when of grounds, buildings, and equipment.

Instructions 1	
Mario	39,444
hence and Maintenance for Fohool Byzipunch	396,090
Special Distration	44.090
	459,444
Midriesance	
Asbestos Insarticus amberial amagument	M. 942
Clene bollers and bunks	18,494
Clean, repair, ourtains and blinds	18,494
Hernton mistempe contracte	22,734
Intercor rectire	13,494
Howegy Control contracts	100,291
Fire alarm/sucke detector/oprimities services	64,185
films replacemen	43,287
Sevends improvements-trin trees, pruning	24,445
Superiors musto management	16,107
Senting equipment parts	26,494
Integrated pest mangement	26,497
Marter cleck unistrance contract	18,002
Mobile radio unistrumnos	E,007
Oil berner, boiler and EVAC repairs	36,774
Replace circulating pumps	16,074
Regimos drupos/blinds/shedes	4,277
Replace/repair and secrice clocks, plane, etc.	
for all buildings	16,449
Nescritore blacktop, sideralke	21,400
Noet repairs	56,320
Ribish reneval/higging foos	146,525
Security system - monitoring and anisbancaco	57 , 494
Service Size estinguishers	13,010
Lease Agreement for Maintenance Building	53,000
Longo Agromost for Yesture	49,900
MPS Anniony Telling North	36,075
Benover Opprede Controls to Merry Must	9,590
Negtal two londers once removal	23,000
Lease Agreement for Collaborative	17,000
	1,698,280

560	OTHER PORCHARD PROFESSION		
	invents paid for envious rendered by organizations or personnel		Jacob 1
	not on the payroll of the Leoni Education Agency other than		Requested.
	Fredersional and Technical services at Property Services		2919-2029
MA	graph and the second and the second		\$6,131,009
	Impenditures to persons or agencies for the purpose		
	of transporting children to echool.		
	the state of the s		
	Basic bes contract	3,599,961	
	Special education	2,831,100	
		6,131,009	
21	COURT TO COMPANY AND ADDRESS.		\$115,52
	Student Accident and Off-site Insurance		
	(Seconds, Venture, CORC)	118,880	
	Claim Deduckible	,	
SHD.	profile of the feathers.		\$591,416
	Services provided by persons or businesses to assist in		
	branchitting and receiving mesoages or information. This		
	outegony includes belogious, postupe and printing.		
	Dilighose	106,785	
	Fortage	92,431	
	Printing	190,150	
	Bistriot Macheting 4 Breaks	56,000	
	Internet Services	370,121	
	Hemil Services	36,067	
	NOS Allianos Scrat	(1.61, 834)	
		691,414	

ansoniario Militario Milit

37

	Orack Published Santyloss (Constinued)		Jacoust Regressed 2019-2020
569	Extra ACC		\$11,800,56
	Impeditures to reinburse other edecational agreeies		
	For services resisted to students residing in the		
	legal boundaries described for the paying legal Education Agreey.		
	T-4-1 T-1 T-1		
	Toosticeal Agriculture 78 h 6623.00 Special Birostice	639,017 7,238,297	
	Parcet Chalce	341,975	
	Edison 558 9 5543.00	2,907,477	
	Micro-Special Sizzabios	393,495	
	Matergreen	•	
	Martergreen Special Monthless	•	
		11,000,501	
gh.	THEOREM, COMMON		4349,01
	Impeditures to staff for truvel expenses. Includes		
	also expenditures for son-relaturable field brips and athlebic trips.		
	Staff travel	51,580	
	College visitations and ourser fairs	3,900	
	Field trips	17,665 186,185	
	3md 000/750	74,470	
	Toronticual education	8,700	
	Special Simution	7,550	
		349,018	
			•
22			\$10,48
188	Expectitures for all other purchased services not included above.		414,48
5 90	Expectitures for all other purchased services not included above. Standardized test/Investory scoring services	3,490	\$18,48
129	Expectitures for all other purchased services not included above. Standardized test/Investory couring services Torontional Education costs/Odgaseyunce	43,000	₹10,48
22	Expectitures for all other purchased services not included above. Stundardised test/Investory couring services Torational Edecation costs/Odgaseyunce Specimen	43,000 E,000	\$14,4
188	Expectitures for all other purchased services not included above. Standardized test/Investory couring services Torontional Education costs/Odgaseyunce	43,000	₹14,4 £
i29.	Expectitures for all other purchased services not included shows. Standardized tesh/Investory couring services Torational Edecution costs/Odgaseyware Specimes Cubercured Facilities & Frograms, Mustors	43,000 E,000 18,000	₹14,4 £

690	PORTS IND HESTIGASE		Anoust
	incurbe paid for autocial items of an expendible nature that		Reguested
	are consumed or deteriorated by weet from that lose their		2619-2926
	identify through Embrication or incorporation into different		
	er more complex white or substances.		
611	grande to the grande of the gr		\$670,488
	Expenditures for educational software renownle	450,255	
	Expenditures for teaching supplies	236,278	
	Expensioners for general replice	146,747	
	Especiatures for art supplies	€E,320	
	Expenditures for paper	106,600	
		896,695	
	BOS Alliance Scunt	(386,137)	
	_	676,456	
518	The same the Market North		
	Anomato paid for operation and maintenance supplies.		\$876,83
	Second, Maintenance		
	hir filbers	19,941	
	Algueride for fuel oil	3,005	
	Competer	74,472	
	Oniling tiles	8,744	
	Disinfectant and green cleaning supplies	36,142	
	Microfiber was	11,874	
	Martrical supplies	57,425	
	Pertilizer, grass seed, landscape unterial	53,848	
	Field and traffic marking paint	31,672	
	Fings	1,600	
	Floor tiles	E,148	
	Fuel weather gene/personal protective equipment	3,680	
	Persiture glides	8,648	
	West, will end repairs	117,021	
	Sardware and teols	25,944	
	Operational supplies	112,425	
	Painting supplies	30,000	
	Radios/belephones	19,229	
	Paper products	66,688	
	Pinutio begs	32,460	
	Parts for floor machines	7,297	
	Parts for loss source/easy blowce	16,967	
	Plumbing supplies	92,534	
	Pool sugplies	16,684	
	Campebed Power tiles and Floor Mats	3,781	
	#ledge/Carbon-out: (011 lumaces)	3,800	
	Tile fleor clemen	9,549	
	tile flerr wax	36,384	

announcement 19 sections

6- 18" Supe Opcight Toront Cleaners

3,227

39

876,618

600	Description and authority (Constituted)		Amount Reguested 2619-2826
920			1004.02
			,
	All coats for energy wood for besting.		
	Post GL1	234,455	
	Returni. Au	482,767	
		656,882	
.,			\$17,85
	Expenditures for supplies purchased relating to the		
	bransportation program.	17,055	
41 1			\$162,45
	Especializates for prescribed books which are purchased for		
	yeals or groups of yeals, and furnished free to them. This		
	category includes the costs of workbooks, burthook binding or		
	repairs.		
		353,389	
	NOS Alliance Grant	(10,000)	
		142,435	
GP.	INTERIOR BOOKS		427,44
	Especiatures for regular or incidental purchased of library		
	books wraitable for general use by students, isoloding may		
	reference books, over though such reference books may be used		
	solely in the classroom. Also recorded here are costs of		
	hinding or other repairs to achoel library books.		
		29,444	
90	COLUMN TO SECURE		\$674,03
	Expenditures for all other supplies and ambarials not included above.		
	Atthetic supplies	143,612	
	Office supplies	306,600	
	South supplies	17,780	
	Mario Papplice Test supplice	100,700 32,600	
	-	•	
	Special Education Supplies	TE,680	

780	CHARGEST COURSES	
	Expenditures for the augministion of fixed assets or additions	Janousia.
	to fixed userts. They are expenditures for land or existing	hogseshed
	buildings, additions to buildings, remodeling of buildings:	2619-2326
	initial equipment) additional equipment; and replacement of	
	egipant.	
230	Name of the Particular of the	#
31		**
32	STATISTICS DESCRIPTION	#•
137	1011-1-0-1-1-1-2	\$1
	51.00	**

41

880	OWNER CHORONS	Jacoust
	impushe paid for goods and services not observice classified.	Regrested
		2019-2020

#10 HORE NO. PROS. \$75,000

Expenditures or assessments for nemberohip in preferenced or either organizations or associations or payments to a paying agent for services resdered.

78,680



Here, Students Succeed

Ten Year Budget and Actuals

www.meridenk12.org

		3 5	5 85	RSS	586	55		51			25 H. A25	ıŝ	£
	1			***							200	!=	
	1		-					į			actives.	į	
	į	55			ij			1			06,711.540		Ē
	H	RE	詩		龘	55				•••••	95050		
	ď			35				Ħ		}	0.0000		ŧ
	H					55 55					878(33	_	
	į		34					58		}	0.60.080.08	15	Ş
	H	68		558			纠	ş			2000		
	ы				555	35					2 OF 100 PM	=	ŧ
	H	FR		558						•••••	1 000m		
			-		15	22 55				•••-5		-	ŧ
	H	kR	-							•••••	8 -		_
	Ħ		_		韉	35	_			<u>-</u>	≅ ⊃		
	į		•	95	損	55				7	SECONDARY.		ŧ
	Ħ						韉			••••	88,000,540	į	
	H										06,000,340	į	Ē
	į		計	精	1		抖			<u>\$</u>	90/35/16		
. *	į	35			膊		讕	5 2			200,200,19		Ē
	14	•		!! {	鴵					E	PI,408,707		
į	H]	33 <u>5</u>	膜	55 55	111			}	91,935,307		Ş
	H		33		1		111		11555	5 5	90,164,522		
	H				Įij,	3	麵	35		****	90,164,522		ţ
	•				MINERAL CANADA TANADA MANAGA M	A PARTY OF THE PAR	10 Per Company 10 Per				TOWN THE PERSON NAMED IN COLUMN TWO IS NOT THE PERSON NAMED IN COLUMN		



Here, Students Succeed

Our Funding Sources

Our Funding Sources

Description	Actual	Actual	Arthur	Ached	Actual
	2013-14	2014-15	2015-16	2016-17	2817-18
Revenue					
State Grants	59.3	81.6	61.5	CHD CHD	60.7
Federal Grants	9.1	9.7	9.6	9.4	9.4
Foundation Grants	0.3	0.7	1.2	1.5	1.8
Lossi Funding	46.7	44.7	45.5	45.7	45.2
Total	115.4	116.7	117.8	117.6	117.1



Here, Students Succeed

Estimate of Future Enrollment

www.meridenk12.org

Estimate of Future Enrollment as of October 1, 2018 Prepared by Milone and MacBroom

ا بسا													
TB	7			H		7		73	7	H	3.4	7	
Martin	3		777			6		P9104	3	3	141		
10 HORE	=	5	77	487		7		E4 Total	1	Į	2	5	7
옆문	=		7,000	7,000		2,000		23	1	×	14.5		
불물	5			1,000		2,003					11.11	17	Ę
ž	•	Æ	110	110	#	Œ		ž	87	8	8	62	8
Ħ	#	106			8	Ħ		Ħ	9	#	R	*	2
#	Ħ			#	8	7		Ħ	#	#	Ħ	4	8
2	#	ŧ		Ħ		E		*	¥		£	3	8
•	Æ			8	8	#		•	1	Ħ	77	2	Į
•	9	77		#	ş	Ā		•	A	Į.		TIE	đ
r	2	#	*	6	Ħ	Ħ		4	¥		A	#	#
•	ij	164		ä		S		+	A	#	ţ	ŧ	1
-	6	6	ŧ	#	P	æ		ı	Į	8	E	8	
+	6	8	Ē	176	2	¥		+	ŧ	B	8	1	8
-	#	#	75	ŧ	3	Z		1	1	3	12	Ħ	#
	•	髊	2	Į.	8	3		F	3	8	į.	Ħ	
	F			9	3			•	8	Ħ		R	
	ř	F	8			đ		¥	1		F	#	
3	4		E	£		ŧ		3	F	B	6	7	ŧ
22		Æ		į	Ħ	Į		22	ı				
2	MINI	D THE	37.70	171111		200	Action	1	1	17 ASK			

Success Academy, Community Classroom Collaborative, Wintergreen, Edison, and other out-of-district sites. Includes all students in our 12 Meriden Public Schools. This data does not include Venture Academy,

Notes

Notes

